Halting Measures for Tree-Like Structures

CS 5010 Program Design Paradigms Lesson 6.6



© Mitchell Wand, 2016 This work is licensed under a <u>Creative Commons Attribution-NonCommercial 4.0 International License</u>.

Learning Outcomes

- At the end of this lesson, the student should be able to
 - Explain the definition of a halting measure for mutually-recursive functions
 - Write a halting measure for functions on Sexpressions that use the template.

Let's review halting measures for list functions

- Let's look at the template for list data and the definition of a halting measure.
- Then we'll look at the call graph for a list function and see what the halting measure looks like on the call graph.

Review: Template for List data

;; list-fn : ListOfX -> ??

(define (list-fn lst)

(cond

Remember the template for list data

Review: Halting Measure

 Definition: a *halting measure* for a particular function is an integer-valued quantity that can't be less than zero, and which decreases at each recursive call in that function.

Another picture: the call graph

list-fn

halting measure decreases

list-fn calls itself. The halting measure (the size of the argument) decreases at each call.

A computation can go around this cycle only finitely many times, because the halting measure is always a nonnegative integer.

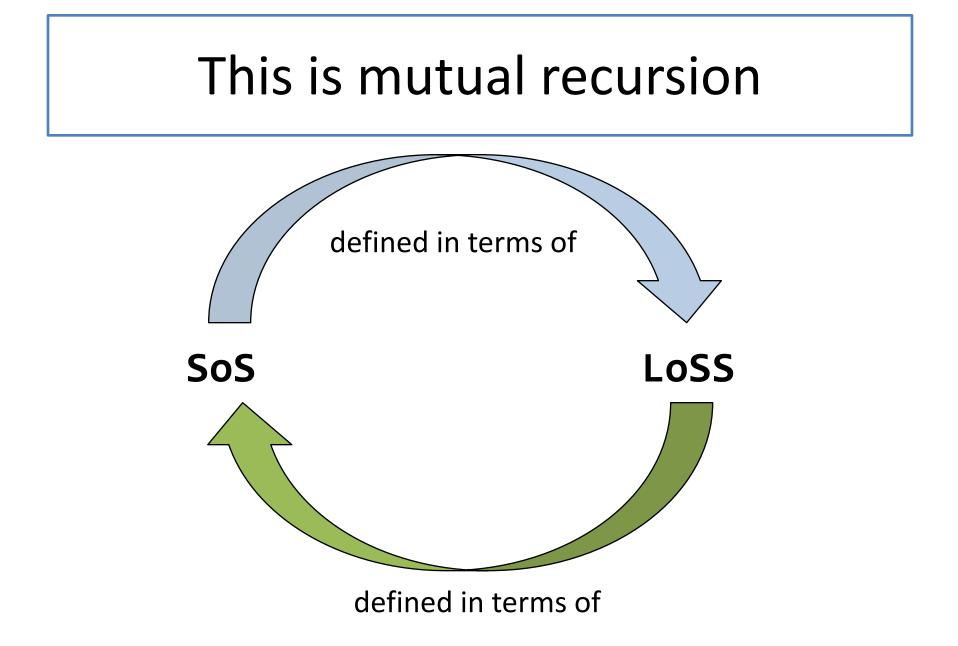
Now let's do it again for SoS and LoSS

An S-expression of Strings (SoS) is either -- a String -- a List of SoS's (LoSS) Here's

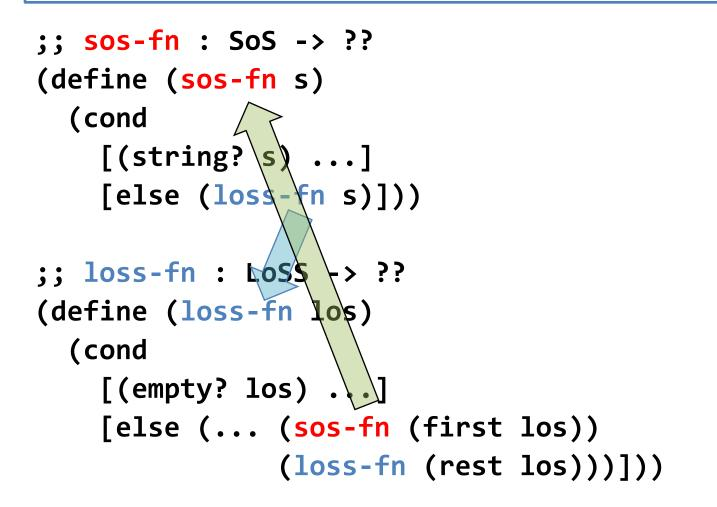
A List of SoS's (LoSS) is either

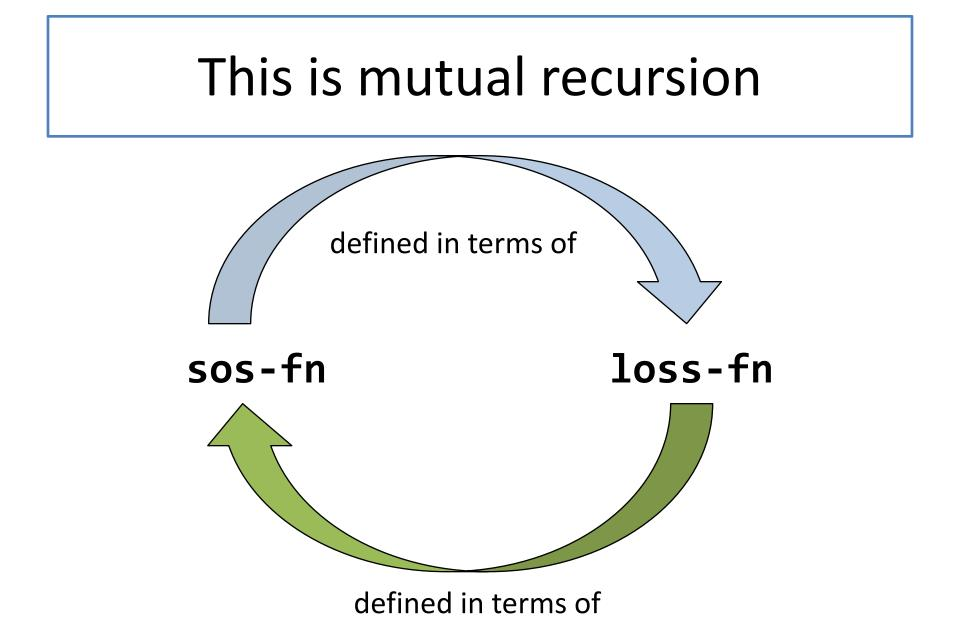
Here's the data definition again

- -- empty
- -- (cons SoS LoSS)



And here's the template

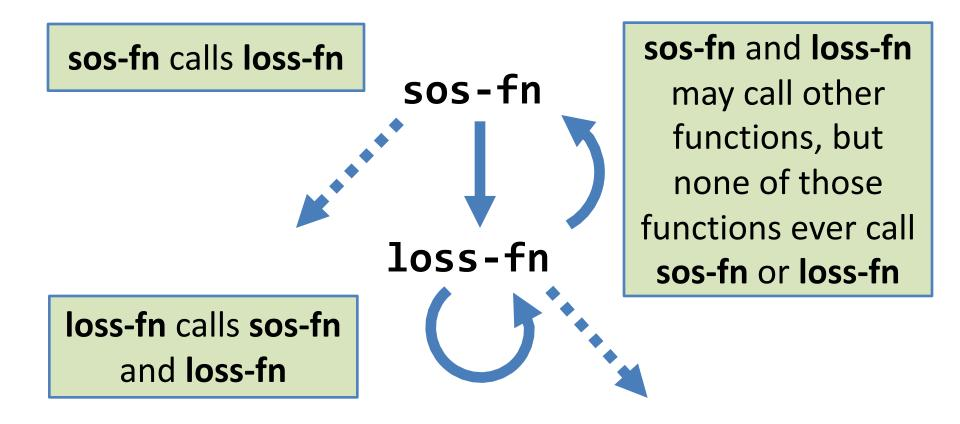




What's a good halting measure for this pair of functions?

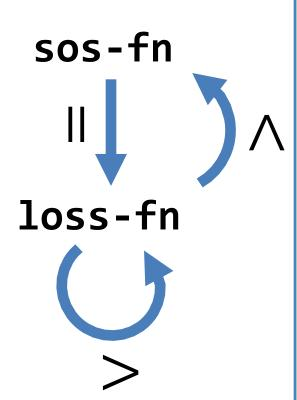
- We claim that the size of the SoS or LoSS is a halting measure for this pair of functions.
- What do we mean by size here? Ans: the number of cons cells
- But wait, you say: when sos-fn calls loss-fn, this size of the argument doesn't decrease
- Let's look at this more closely by examining the call graph

Let's draw the call graph in more detail



Where does the halting measure decrease?

The halting measure (the size of the argument) decreases along each arrow labelled with a >, and never increases on any arrow.



So the halting measure decreases around every cycle in this graph. Since the size of the argument is a nonnegative integer, a computation can make only finitely many calls in this graph.

Refined Definition of a Halting Measure

- Definition: a *halting measure* for a particular function is an integer-valued quantity that can't be less than zero, and which *decreases around every cycle in the call graph*.
- In general, you can't just look at a single function— you have to trace the call graph.
- For functions that follow the template, the size of the argument is almost always a halting measure.

A more subtle example Descendant Trees

(define-struct person (name children))

- ;; A Person is a
 ;; (make-person String Persons)
- ;; A Persons is one of
- ;; -- empty
- ;; -- (cons Person Persons)

Two *mutually recursive* data definitions

What's a good way to measure the size of one of these?

- Ans: number of nodes in the tree, where a node is either a **make-person** or a **cons**.
- This is the standard way of measuring the size of a structure.

Example of a pair of functions on this data definition

;; Person -> Persons

;; STRATEGY: Use template for Person on p

(define (person-descendants p)

(append

(person-children p)

(persons-descendants (person-children p))))

- ;; Persons -> Persons
- ;; STRATEGY: Use HOF map followed by foldr (define (persons-descendants ps)

(foldr append empty

(map person-descendants ps)))

With HOFs, the finding the call graph may take more care. Here's an example.

The call graph for this pair of functions

person-descendants via map persons-descendants

The halting measure decreases on both arrows

person-descendants

(person-children p) is smaller than p

persons-descendants/

All we need is for the halting measure to decrease on every cycle, so it would be ok if one of these >'s was an =. Just so long as none of the calls *increases* the halting measure!

map calls **person-descendants** on each element of **ps**; the elements of **ps** are always smaller than **ps**

Summary

- You should now be able to:
 - Explain the definition of a halting measure for mutually-recursive functions
 - Write a halting measure for functions on Sexpressions and other mutually-recursive data types that use the template.

Next Steps

- If you have questions about this lesson, ask them in class or on the Discussion Board
- Go on to the next lesson